

Victorian Certificate of Applied Learning (VCAL) Completion and Destination Data

YEAR: 2019

Holmesglen delivers the Victorian Certificate of Applied Learning Programs at the Foundation, Intermediate and Senior levels. Student participation rates, completion rates and, student outcomes and access to further education and work (after leaving the program) are monitored and analysed. The following is the analysis of 2019 enrolments and completions.

,	VCAL Enrolments	t
Foundation	Intermediate	Senior
43	111	115

VCAL (Completion Rate*		
	Foundation	Intermediate	Senior
Number of enrolled students scheduled for completion in 2019	30	75	84
Completed	28	36	64

^{*} Sourced; Victorian Assessment Software System (VASS)

VCAL Unit Completion Rate*			
	Foundation	Intermediate	Senior
Number of enrolments in VCAL core units	301	1254	634
Completed	245	873	457
% Completed	81%	70%	73%

^{*} Sourced; Holmesglen Student Management System

VET Units Completion Rate			
	Foundation	Intermediate	Senior
Number of enrolments in VCAL VET units	458	972	497
Completed	422	688	400
% Completed	92%	71%	80%

^{*} Sourced; Holmesglen Student Management System

Structured Workplace Learning

Number of Students who participated in Structured Workplace Learning

Number of Employers

• 109

Total number of Structured Workplace Hours undertaken by cohort

• 5,950 (approximately

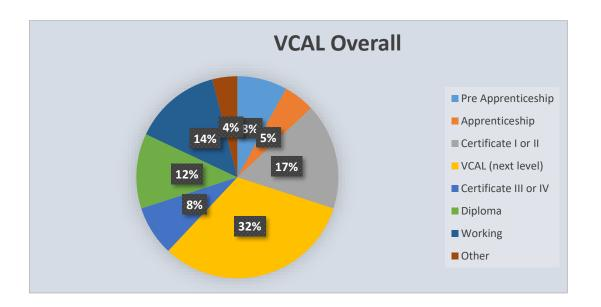
Source; 2019 data for students listed for Structured Workplace Learning

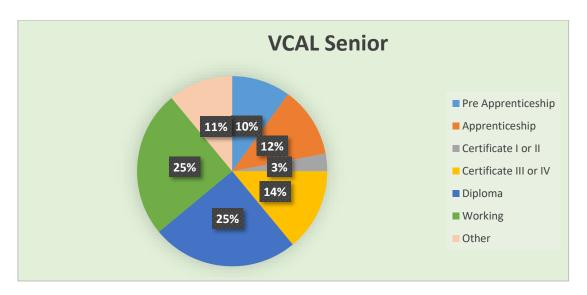
Destination Data

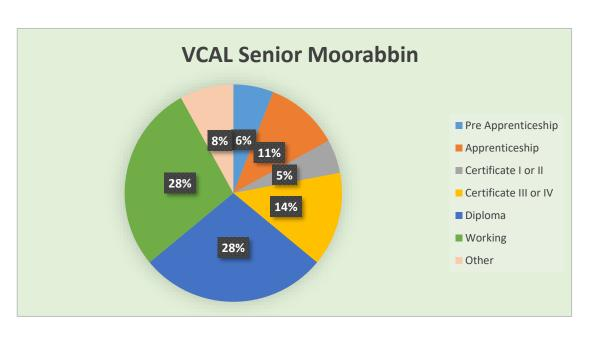
Further Study and Employment Pathways (%)

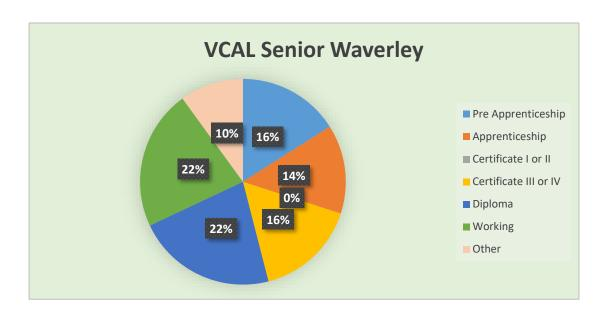
Pre Apprenticeship	8
Apprenticeship	5
Certificate I or II	17
VCAL	32
Certificate III or IV	8
Diploma	12
Working	14
Other	4 (71% of this 4% of students lost their job due to Corona Virus)

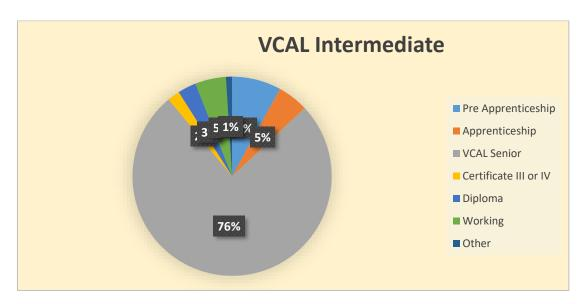
Source: Destination Data (Counsellor)

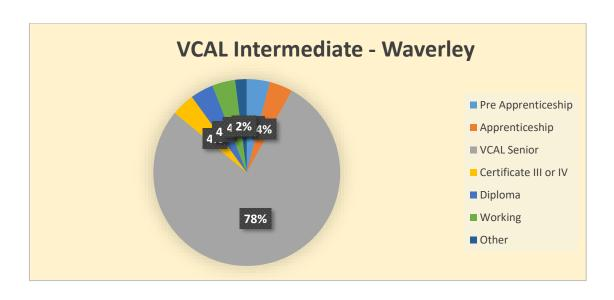


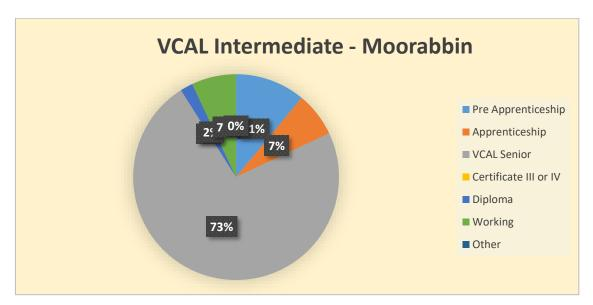


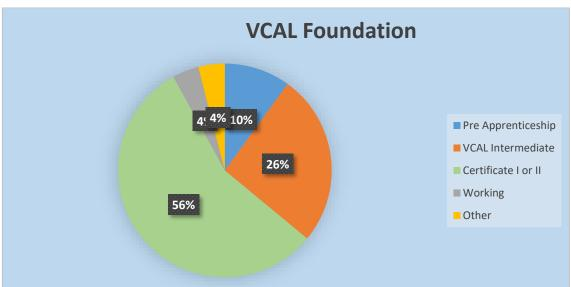


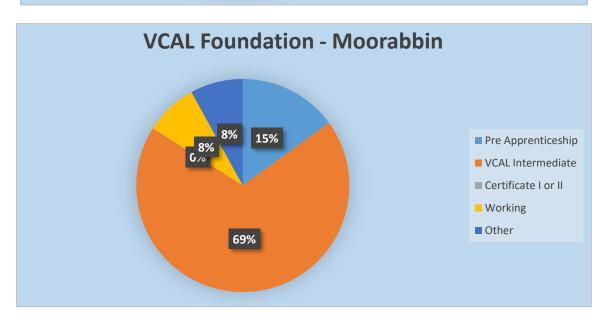


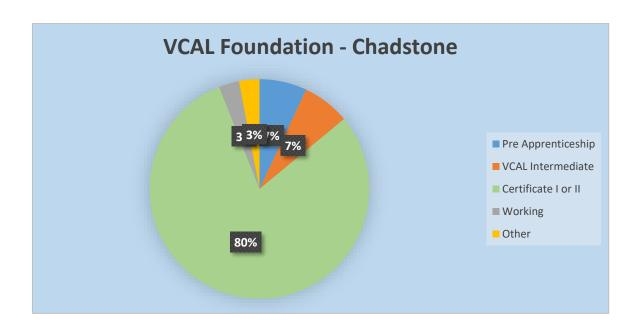












Student satisfaction survey

2019 VCAL cohort were surveyed, provided with a series of statements and questions to answer, with the intention of gaining a better understanding of student satisfaction.

For all statements, students were asked to select one of the following responses:

- Strongly Disagree
- Disagree
- Unsure
- Agree
- Strongly Disagree

Below are the statements, with the percentage representing the students whom Agreed or Strongly agreed.

- I made the right choice to come to Vocational College: 95%
- This is a great place to learn: 92%
- I feel I was made to feel welcome: 93%
- I feel as if I belong: 90%
- I would recommend Vocational College VCAL: 90%
- There is support available to me: 95%

Students were provided the opportunity to provide comment regarding their VCAL experience. Below is a good representation of these comments and something Holmesglen continues to strive for:

"Vocational college changed my life"

"I would recommend anyone to go to vocational college"

"Fantastic support. You have set me up for life"

"Teacher's finally get me and are able to give me what I need"